

TANNOY.







Product Description

The iw62 TDC is a full bandwidth in wall speaker system, using a 165mm (6.50") Tannoy Dual Concentric™ point source, constant directivity drive unit with an additional 165mm (6.50") bass driver and 25mm (1.00") Tannoy SuperTweeter™. Designed primarily for installation into standard stud partition wall systems, it may also be used in cavity wall installations constructed with standard thickness drywall as well as a wide range of other wall construction types with a surface thickness of up to 25mm (1.00").

The 165mm (6.50") Tannoy Dual Concentric[™] drive unit comprises a multi fibre paper pulp mid bass cone and a 25mm (1.00") ferrofluid cooled, titanium dome HF unit with neodymium magnet system. The mid-bass and tweeter sections of this constant directivity driver are coincidentally aligned to a true point source; ensuring a wide and controlled dispersion for optimum coverage; this while avoiding the massive loss of energy, in the vertical plane at the crossover frequency, inherent in two-way discrete designs.

An additional acoustically matched 165mm (6.50") bass driver delivers low frequency reinforcement for the Dual, while a 25mm (1.00") titanium dome SuperTweeter™ extends the frequency bandwidth out to over 50kHz. Not only does this further enhance the already class leading, low distortion performance with an exceptionally natural and open soundstage, it also ensures that this is a high output, high impact performer. The iw6 TDC is equipped with dynamic high frequency protection.

The drivers and passive frequency dividing network are mounted in an injection moulded, paintable front baffle manufactured from UV/weather resistant UL94V-0 ABS material. The class leading performance is further enhanced by the inclusion of eight self aligning, spring loaded clamps; allowing for quick install but also for simple removal or reorientation of the loudspeaker. The rigidity of the clamps and baffle combination crucially provides the acoustically optimum bond to the wall surface without risk of distortion to the baffle itself. Gold plated spring loaded terminals are provided for ease of installation and a steel back can is available as an optional installation accessory.

Complementing any style of decor, the perforated metal grille and discreet moulded baffle can be painted to blend seamlessly with any environment. Ideally suited to applications requiring the combination of intelligibility, premium sonic quality for music and speech reinforcement and exceptional reliability, the high power handling iw62 TDC is particularly suited to custom AV installations and business music systems.

Features

- Extended frequency response and very low distortion
- Wide, controlled constant directivity dispersion for optimum coverage
- Does not suffer from massive loss of energy in the vertical plane at crossover caused by two way discrete designs
- UV/weather resistant UL94V-0 ABS construction for structural integrity
- Dynamic high frequency protection
- · Eight way self-aligning clamp mounting system
- · Ferrofluid cooled neodymium high frequency driver
- · Five year warranty

Applications

- · Foreground music & paging systems
- · Multi-room audio systems
- Home theatre
- · Business music systems
- · Boardrooms and offices
- · Retail environments
- · Retail outlets and shopping malls
- · Lounges and bars
- · Cruise ships
- Courtrooms

Tannoy United Kingdom Tannoy North America Tannoy Deutschland Tannoy France T: 00 44 (0) 1236 420199 T: 00 1 (519) 745 1158 T: 00 49 (180) 1111 881

E: enquiries@tannoy.com
E: inquiries@tannoyna.com
E: anfragen@tannoy.com

T: 00 33 (0)1 7036 7473 E: ventes@tannoy.com





TECHNICAL SPECIFICATIONS

System	iw62 TDC		
Frequency Response (-3dB) (1)	70Hz - 51kHz		
Frequency Range (-10dB) (1)	34Hz - 54kHz		
System Sensitivity (1W @1m)	²⁾ 92dB (1W - 2.83	3V for 8 Ohms)	
Nominal Coverage Angle	90 degrees conical		
Coverage Angle (1kHz to 6kHz)	120 degrees conical		
Directivity Factor (Q)	4.6 averaged 1k	Hz to 6kHz	
Directivity Index (DI)	6.0 averaged 1kHz to 6kHz		
Rated Maximum SPL (3) Average Average Peak	112dB 110dB (with optional THP60 transformer) 118dB		
Power Handling Average Programmed Peak	105W 210W 420W		
Recommended Amplifier Powe	r 210W @ 8 Ohm	ıs	
Nominal Impedance	8 Ohms		
Distortion			
10% Full Power (5.5V) 250Hz 1kHz 10kHz	2nd Harmonic 0.64% 0.6% 0.69%	3rd Harmonic 0.06% 0.52% 0.06%	
1% Full Power (1.73V) 250Hz 1kHz 10kHz	2nd Harmonic 0.18% 0.08% 0.27%	3rd Harmonic 0.11% 0.23% 0.17%	
Crossover	Passive, 750Hz, 1.8Hz, 16Hz		

- (1) Average over stated bandwidth. Measured at 1 metre on axis.
- (2) Unweighted pink noise input, measured at 1 metre in an anechoic chamber

A full range of measurements, performance data, CLF and Ease™ Data can be

Full independent verification of published specifications carried out by NWAA Labs, California can also be obtained from the downloads section of www.tannoy.com

Tannoy operates a policy of continuous research and development. The introduction of new materials or manufacturing methods will always equal or exceed the published specifications, which Tannoy reserves the right to alter without prior notice. Please verify the latest specifications when dealing with critical applications.

Transducers			
Dual Concentric™ Low Frequency High Frequency	Point source constant directivity drive unit 1 x 165mm (6.50") with multi fibre paper pulp cone 19mm (0.75") titanium dome with neodymium magnet system		
Supertweeter™	19mm (0.75") titanium dome with neodymium magnet system		
Low Frequency	1 x 165mm (6.50") additional bass driver		
Physical			
Enclosure Optional accessory:	Baffle UL 94V-0 rated ABS Grille Steel, with weather resistant coating Back can Zinc plated steel		
Clamping Design	Eight way self aligning security toggle clamp system		
Connectors	Gold plated connectors with spring terminals		
Hole Cutout Size	426.10 x 187.6 (16.76 x 7.39") Maximum wall thickness - 25mm (1.00")		
Dimensions Front Baffle	473.5mm x 227mm (18.64" x 8.94") (H x W)		
Front of wall to rear of magnet assembly	99mm (3.90")		
Net Weight	5kg (11lbs)		
Included Accessories	s Painted mask, cutout template, grille		
Optional Accessories	s Steel back can Steel back can with THP60 transformer Plaster (mud) ring		
Transformer Taps (o 70V 100V	ptional) 60W / 30W / 15W / 7.5W / OFF & Low Impedence operation 60W / 30W / 15W / OFF & Low Impedence operation		

Ordering Information

PART NUMBER MODEL NAME COLOUR PACKED QUANTITY 8000 3770 iw62 TDC White 1

Tannoy United Kingdom Tannoy North America Tannoy Deutschland Tannoy France

T: 00 44 (0) 1236 420199 T: 00 1 (519) 745 1158 T: 00 49 (180) 1111 881 T: 00 33 (0)1 7036 7473

E: enquiries@tannoy.com E: inquiries@tannoyna.com E: anfragen@tannoy.com E: ventes@tannoy.com

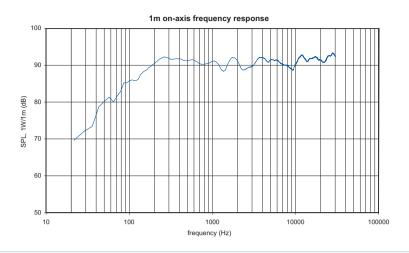


iW62TDC data file issue:1.06 // 15.01.08

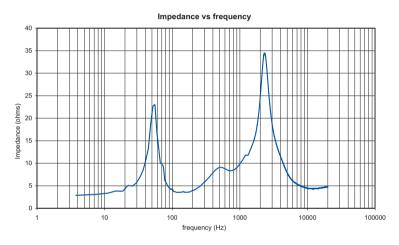


TANNOY.

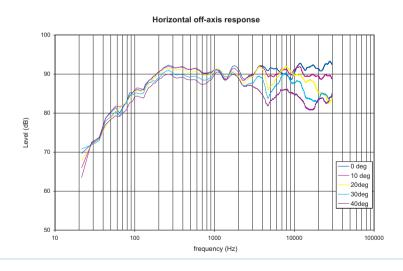
PERFORMANCE MEASUREMENTS



ANECHOIC FREQUENCY RESPONSE



IMPEDANCE



Tannoy United Kingdom Tannoy North America Tannoy Deutschland Tannoy France

OFF AXIS

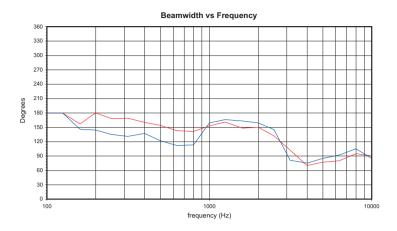
RESPONSE

T: 00 44 (0) 1236 420199 T: 00 1 (519) 745 1158 T: 00 49 (180) 1111 881 T: 00 33 (0)1 7036 7473 E: enquiries@tannoy.com E: inquiries@tannoyna.com E: anfragen@tannoy.com E: ventes@tannoy.com

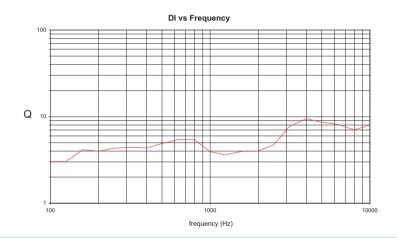


TANOY,

PERFORMANCE MEASUREMENTS



BEAMWIDTH

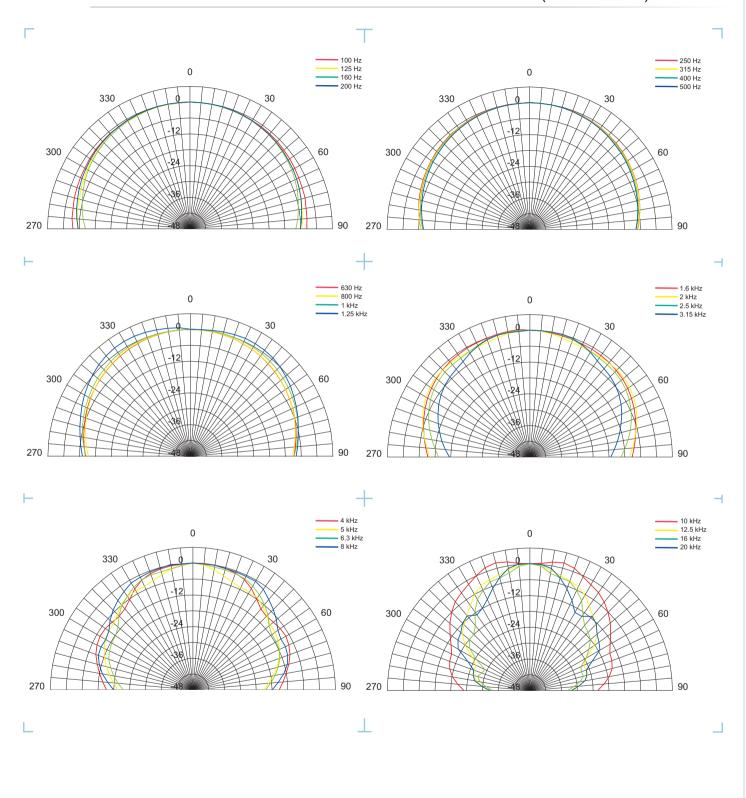


DIRECTIVITY INDEX



TANNOY.

PERFORMANCE MEASUREMENTS POLAR PLOTS (1/3 OCTAVE)



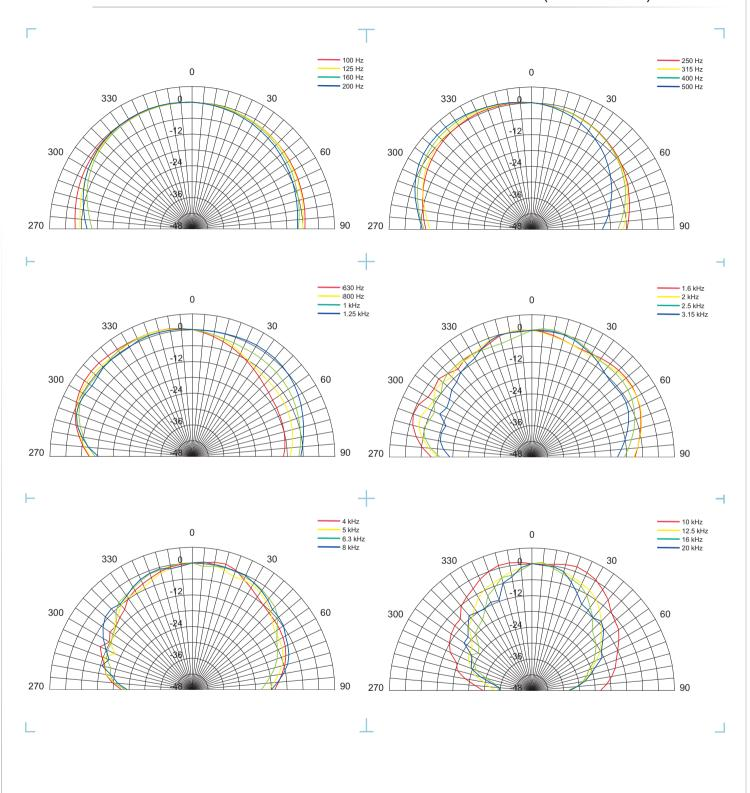
Tannoy United Kingdom Tannoy North America Tannoy Deutschland Tannoy France T: 00 44 (0) 1236 420199 T: 00 1 (519) 745 1158 T: 00 49 (180) 1111 881 T: 00 33 (0)1 7036 7473 E: enquiries@tannoy.com E: inquiries@tannoyna.com E: anfragen@tannoy.com

E: ventes@tannoy.com



TANNOY

PERFORMANCE MEASUREMENTS POLAR PLOTS (1/3 OCTAVE)

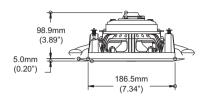


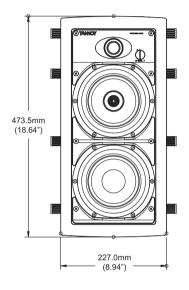
Tannoy United Kingdom Tannoy North America Tannoy Deutschland Tannoy France T: 00 44 (0) 1236 420199 T: 00 1 (519) 745 1158 T: 00 49 (180) 1111 881 T: 00 33 (0)1 7036 7473 E: enquiries@tannoy.com
E: inquiries@tannoyna.com
E: anfragen@tannoy.com
E: ventes@tannoy.com

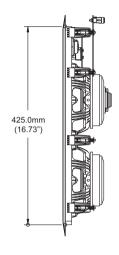


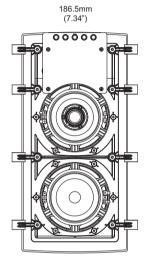
TANOY.

DIMENSIONAL SKETCHES









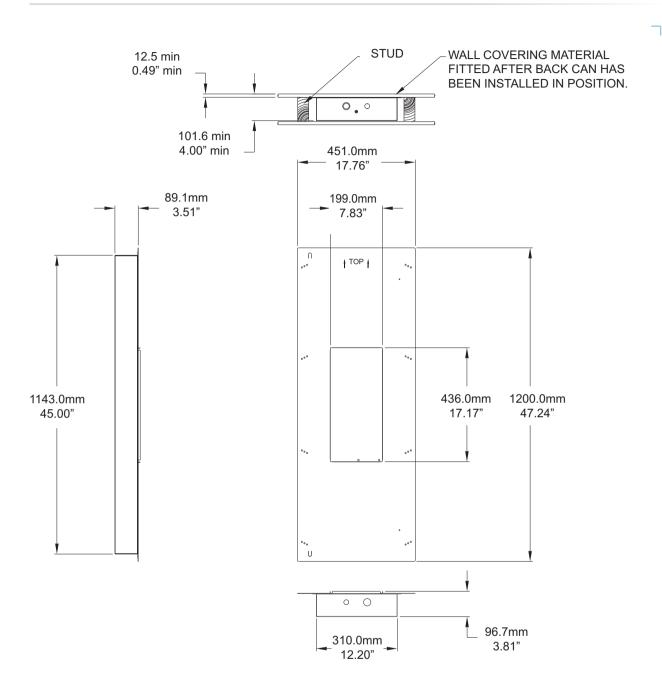
TEMPLATE HOLE CUTOUT SIZE - 430mm X 193mm $\{16.93" \times 7.30"\}$

Tannoy United Kingdom Tannoy North America Tannoy Deutschland Tannoy France T: 00 44 (0) 1236 420199 T: 00 1 (519) 745 1158 T: 00 49 (180) 1111 881 T: 00 33 (0)1 7036 7473 E: enquiries@tannoy.com
E: inquiries@tannoyna.com
E: anfragen@tannoy.com
E: ventes@tannoy.com



TANNOY.

IN WALL BACK CAN ACCESSORY



Ordering Information

PART NUMBER	MODEL NAME	BAFFLE / GRILLE COLOUR	PACKED QUANTITY	PACKED WEIGHT
8000 4220	iw62 TDC/TS Back Can	Unpainted Steel	1	9.50Kgs (20.90lbs)
8000 4240	iw62 TDC/TS Transformer Back Can	Unpainted Steel	1	10.50Kgs (23.1lbs)
8000 4260	Pre-install mounting ring for iw62 TDC/TS	-	-	-





Architectural specifications

The in wall speaker shall consist of one 165mm (6.50") Dual Concentric[™] full range transducer, one 25mm (1.00") SuperTweeter[™] and one 165mm (6.50") bass driver, mounted in an injection moulded front baffle manufactured from UV/weather resistant UL94V-0 ABS material. The three-way system shall incorporate an optimised low loss crossover network. The wiring terminals shall be gold plated spring loaded connectors.

Performance of the in-wall speaker shall meet or exceed the following criteria: The system shall have a coverage angle of 120 degrees (1kHz to 6kHz). Frequency response measured on axis shall be 34Hz - 54kHz (-10dB from rated sensitivity, measured in an IEC baffle in an anechoic chamber) with no equalization. Sensitivity shall be 92dB (1W @ 1m). Long term power handling capacity as defined in EIA-426B test shall be 105W, recommended amplifier power 220W @ 8 Ohms. The nominal system impedance shall be 8 Ohms.

In 70V or 100V distributed audio systems the iw62 TDC can be used with the optional the THP60 high performance, low insertion loss transformer with 60, 30, 15 and 7.5W taps* available. A weather resistant perforated steel grille covers the transducer. Both the grille and baffle shall be paintable.

The system shall not exceed the following dimensions: 473.50×227 or 18.64×8.94 (H x W). Hole cut out size shall be 426.10×187.6 mm or 16.76×7.39 "

The in wall speaker system shall be the....iw62 TDC.


*70.7 Volt only

Tannoy United Kingdom Tannoy North America Tannoy Deutschland Tannoy France T: 00 44 (0) 1236 420199 T: 00 1 (519) 745 1158 T: 00 49 (180) 1111 881 T: 00 33 (0)1 7036 7473 E: enquiries@tannoy.com E: inquiries@tannoyna.com E: anfragen@tannoy.com E: ventes@tannoy.com



TANNOY.

NOTES



Tannoy United Kingdom Tannoy North America Tannoy Deutschland Tannoy France T: 00 44 (0) 1236 420199 T: 00 1 (519) 745 1158 T: 00 49 (180) 1111 881 T: 00 33 (0)1 7036 7473 E: enquiries@tannoy.com E: inquiries@tannoyna.com E: anfragen@tannoy.com E: ventes@tannoy.com